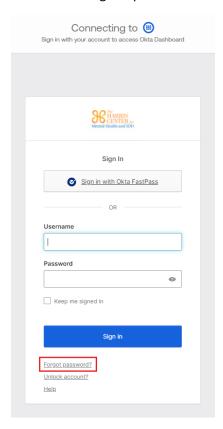
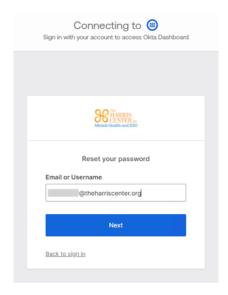
Change Your Existing Password or Reset an Expired Password Instructions

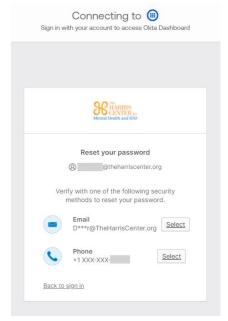
- 1. Go to the https://theharriscenter.okta.com
- 2. Select Forgot Password at the bottom of the sign-in panel.



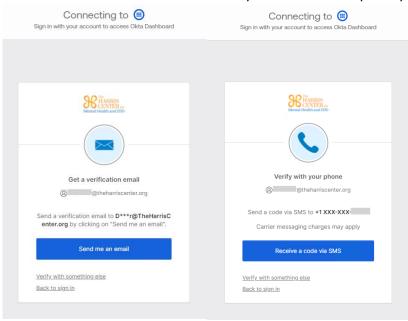
3. Enter your email address and click Next.



4. Select password reset via Email or Phone.



5. Click on Send me an email or Receive a code via SMS if you choose to verify with your phone.



6. Check email for a confirmation message from Okta with instructions for resetting the password. If you choose to verify with your phone, obtain the code from your mobile device and follow the instructions from Okta to reset your password.